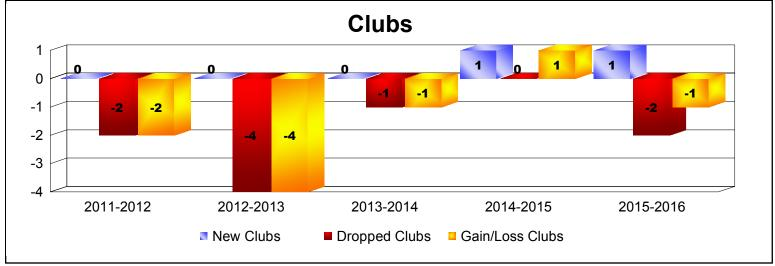
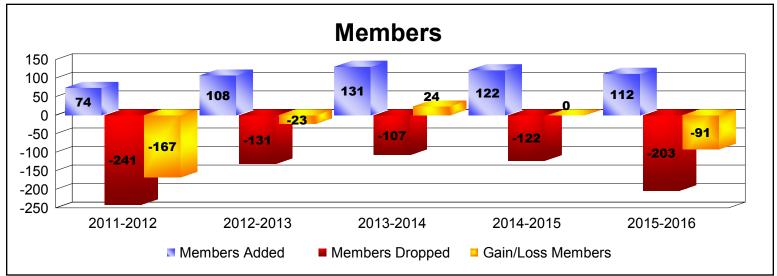
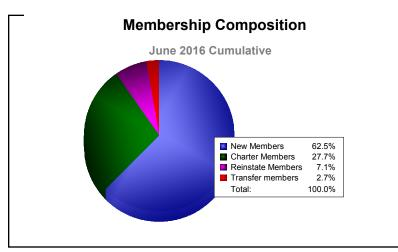
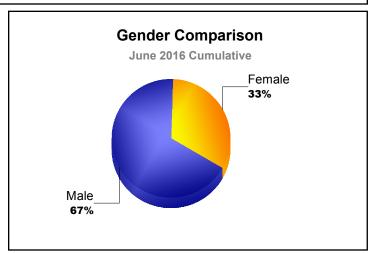
District 11 A1 As of June 2016 Cumulative

Year	New Clubs	Dropped Clubs	Gain/ Loss Clubs	New Members	Charter Members	Reinstate Members	Transfer Members	Total Member Added	Total Members Dropped	Gain/ Loss Members
2011-2012	0	-2	-2	49	0	17	8	74	-241	-167
2012-2013	0	-4	-4	86	2	10	10	108	-131	-23
2013-2014	0	-1	-1	108	0	19	4	131	-107	24
2014-2015	1	0	1	87	24	8	3	122	-122	0
2015-2016	1	-2	-1	70	31	8	3	112	-203	-91
Average	0	-2	-1	80	11	12	6	109	-161	-51









MBR0065 Page 1 of 1 9/15/2016 10:45:56AM